



Email: Emergencymgmt@cuanschutz


### Background

### The Campus

The University of Colorado Anschutz Medical Campus is the largest academic health center in the Rocky Mountain region at the forefront of transformative education, science, medicine and healthcare.

The 256-acre campus includes the University of Colorado health professional schools, multiple centers and institutes and two nationally ranked hospitals, UCHealth University of Colorado Hospital and Children's Hospital Colorado, with nearly 2.1 million patient visits each year.

All interconnected, these organizations collaboratively improve the quality of patient care they deliver, research they conduct and health professionals they train.





#### **Emergency Management**

- Emergency planning and preparedness
- Campus preparedness & education
- Facilitation of training exercises
- Coordinate & collaborate with all campus partners and stakeholders to manage all emergencies
- Tracking and management of recovery effort

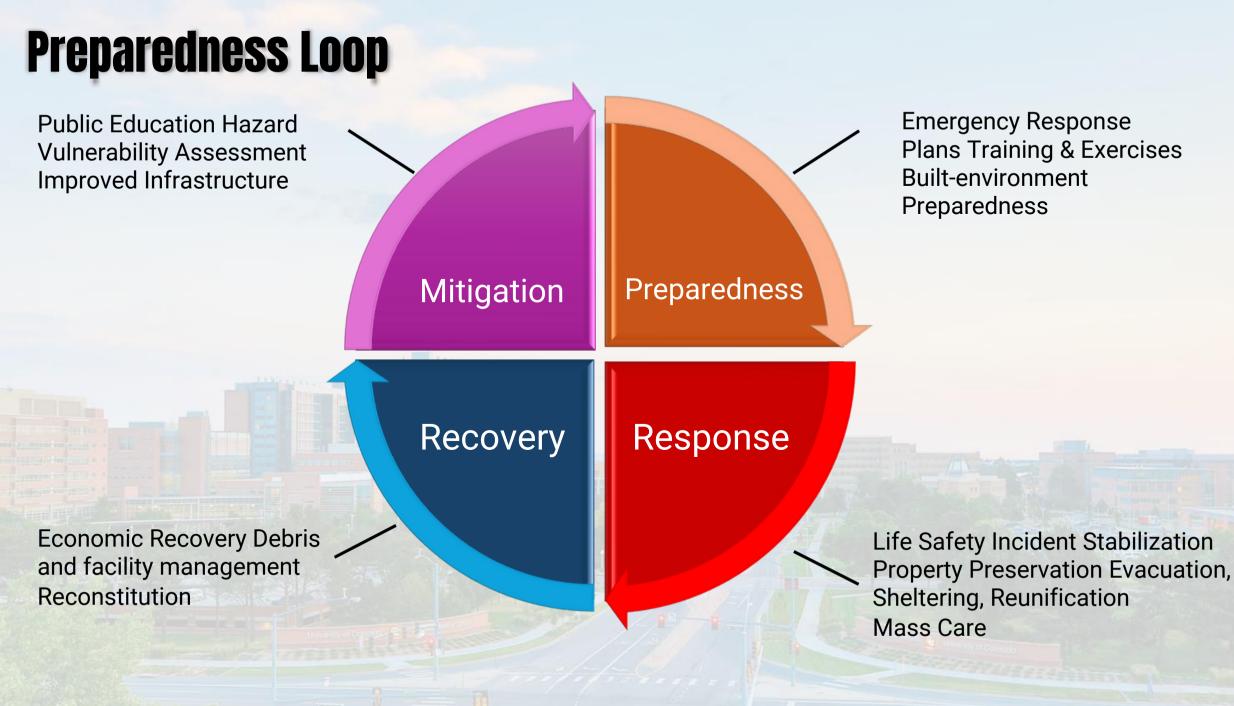


Director of Emergency Management Garrey (Grey) Martinez



Emergency Management Program Manager Alex Ottoni-Belval





## Mitigation

Hazard mitigation planning reduces loss of life and property by minimizing the impact of disasters. It begins with identifying natural, human-caused, or technological disaster risks and vulnerabilities that are common in the area. After identifying these risks, then developing long-term strategies for protecting people and property from similar events. Mitigation plans are key to breaking the cycle of disaster damage and reconstruction.

- Public Education
- Hazard Vulnerability Assessment
- Improved Infrastructure






### **Mitigation** Generator Power

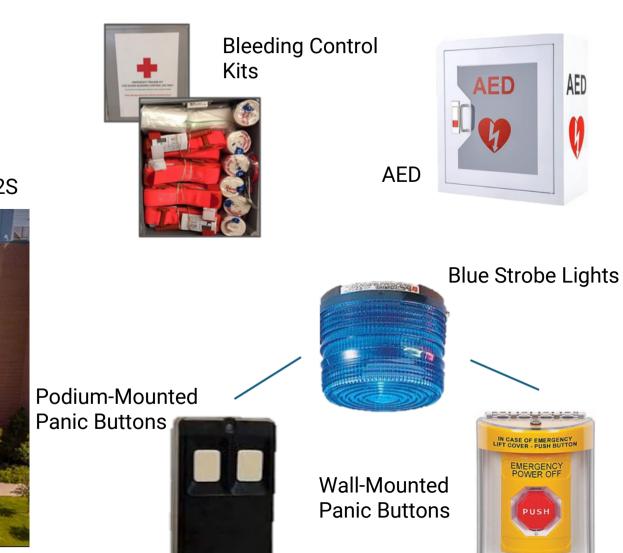






# **Mitigation** Classroom Security Project











LIFT HERE

AED

### **Mitigation Emergency Communications**











# **Preparedness**

Preparedness is defined by DHS/FEMA as "a continuous cycle of planning, organizing, training, equipping, exercising, evaluating, and taking corrective action in an effort to ensure effective coordination during incident response." This cycle is one element of a broader National Preparedness System to prevent, respond to, and recover from natural disasters, acts of terrorism, and other disasters.

- Emergency Response Plans
- Training & Exercises
- Built-environment Preparedness





The Emergency Response Guide is a 1-page flyer that is posted throughout the facilities that outlines scenario- specific actions that may be critical to ensure the safety of tenants and or others visiting the facility.

The flyer is an provides abbreviated response protocols directly from your Building-Wide Emergency Response Plan.

University of Anschutz M	f Colorado Iedical Campus	Scan QR Code For Spanish
SEVERE WE		ACTIVE HARMER Run, Hide, Fight
<ul> <li>Move to an interior the lowest level.</li> <li>Stay away from wire exterior doors.</li> <li>Follow directives fr emergency personn</li> <li>After the storm pas clear of damaged a aware of hazards.</li> </ul>	RESCUE: If safe, assist o personnel out of the area.     ALERT: From a safe locat Call 303-724-4444.     CONFINE: Close doors as you exit.	<ul> <li>Hide: Seek a hiding place out of the harmers view.</li> <li>Fight: As a last resort, attemp to incapacitate the active harmer.</li> <li>Follow directive from emergency personnel.</li> </ul>
Take Action	EMEROENO	Remain Calm
<ul> <li>Call 303-724-4444.</li> <li>Provide location, ne illness/injury, the cu condition of the vice</li> <li>Do not move the vi in immediate dange.</li> <li>If trained, begin firs aid/CPR/AED as me send someone to remergency responder</li> </ul>	ature of Police arrent 303-724-4444 tim. ctim unless Or er. 911 from a landlin tt exceeded. Or Use meet EXTRE	<ul> <li>Call 303-724-4444 from a land line phone.</li> <li>Follow directives from emergency personnel.</li> <li>If evacuating, assemble at designated rally points.</li> <li>Restrict unnecessary cellphone or radio usage.</li> <li>Avoid area until authorized b</li> </ul>
Suspiciou OBJECTS/A See Something Say S	CTIVITY A MATERIALS	ACCESS & FUNCTIONAL NEED Think Inclusion
Trust your instincts the side of caution.     Call 303-724-4444.     Report objects out ordinary or present significant concern.     Report persons bel strangely, displayin distress, or erratic to Report sexual misc	doors behind you, and assemble at designated ra points. Call 303-724-4444. Provide location and description of hazard and known and any injuries. If non-life-threatening, call Anschutz Favironemental	system" to assist people with mobility or functional needs. If you are unable to assist, notify emergency responders of the location and the number of persons who need help in the area.



The Building-Wide Emergency Response Plan contains information that may be critical to ensure the safety of tenants and or others visiting the facility.

The document contains scenario-specific response protocols and should be adopted by all tenants of the facility.



# Research 1 North (P18)

Building Emergency Response Plan

Revision Date: December 13, 2023



The Comprehensive Emergency Management Plan (CEMP), establishes the basis for providing emergency response resources and assistance to the campus community if impacted by emergency or disasters.

The CEMP covers all four phases of emergency management: mitigation, preparedness, response, and recovery.



University of Colorado Anschutz Medical Campus

#### COMPREHENSIVE EMERGENCY MANAGEMENT PLAN (CEMP)

The following document represents the all-hazards, comprehensive emergency management plan for the University of Colorado Anschutz Medical Campus. This plan was developed through a collaborative planning process involving key university and external stakeholders University of Colorado Anschutz Medical Campus Police Department -Emergency Management Division



#### What is COOP?

An effort within individual executive departments and agencies to ensure that Primary Mission Essential Functions (PMEFs) continue to be performed during a wide range of emergencies, including localized acts of nature, accidents and technological or attackrelated emergencies (Inclement Weather).

#### Why is it Important?

Planning fosters recovery and survival in and after emergency situations.
COOP establishes processes and procedures that allow for the continuation of essential functions when you can't be in your normal workspace, or a significant portion of your staff is absent (COVID-19).



### **Preparedness** Training & Exercises

Severe Weather Preparedness Training:

- Preventing Targeted Violence:
- Build A Kit Training:
- COOP 101 Training:
- Stop The Bleed® Training:
- Skillsoft Active Harmer Preparedness:
- R.A.D. Rape Aggression Defense Systems Training:

#### **Training & Events Calendar**

Campus resiliency starts with a preparedness mindset. The Emergency Management Division regularly hosts a variety of courses and trainings, that provide attendees with the skills, resources, and knowledge to adapt and respond to emergency situations.

The training and events calendar is updated regularly. Register today by clicking on any of the upcoming training events.

If you are interested in hosting a training for your school, department, or college, contact us directly at: emergencymgmt@cuanschutz.edu.



The CU Anschutz Campus Safety Information Session will take place in the AHSB atrium on Wednesday, January 17, 2024...

Wednesday, January 17 | 11:30 am Anschutz Health Sciences Building (P12) Add to Calendar

G i C



#### Severe Weather Preparedness

Have you ever wondered what to do during severe weather? The CU Anschutz Emergency Management Division welcomes you to attend...

Thursday, January 18 | 12:00 pm

Add to Calendar

G i O



#### Build-a-Kit

Natural, human-caused, and technological disasters can occur at any time. Having a plan and an emergency disaster kit increases...

Tuesday, January 23 | 12:00 pm Campus Services Building 116

Add to Calendar

G 🗰 🕚



### **Preparedness** Training & Exercises



**Discussion-Based Exercises** 



**Tabletop Exercises** 



**Full Scale Exercises** 



### **Preparedness** Built Environment Preparedness





# Response

Response activities that address the short-term, direct effects of an incident. Response includes immediate actions to save lives, protect property, and meet basic human needs. Response also includes the execution of emergency operations plans and of mitigation activities designed to limit the loss of life, personal injury, property damage, and other unfavorable outcomes.

- Life Safety
- Incident Stabilization
- Property Preservation
- Evacuation, Sheltering, Reunification
- Mass Care





### **Response** Emergency Operations



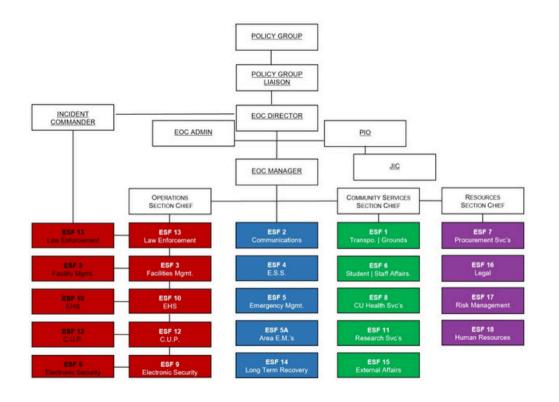
Campus Services Building T36



**Emergency Operations Center** 



### **Response** Emergency Response Team










### **Response** Access Control Cabinets





### SECURITY



IDENTIFICATION REQUIRED FOR ENTRY










Add this number to your cellphone

### 303-724-4444

#### **Police Dispatch**

- Emergencies
- Non-Emergencies
- Safe Ride
- Door Openings
- Motorist Assistance
- After Hours Gates






# Recovery

Recovery encompasses both short-term and longterm efforts for the rebuilding and revitalization of affected communities.

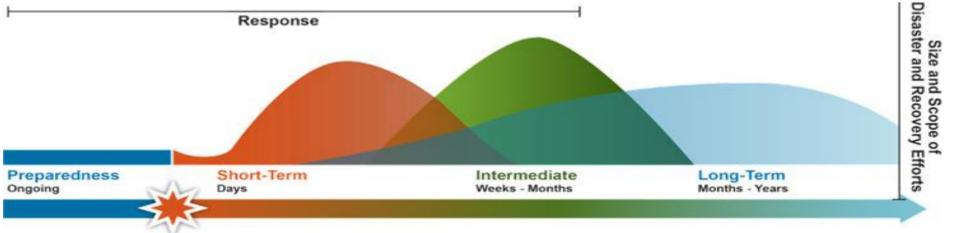
- Economic Recovery
- Debris and facility management
- Reconstitution





# Recovery







# Mitigation Preparedness Response Recovery

### EMERGENCY MANAGEMENT

University of Colorado Anschutz Medical Campus emergencymgmt@cuanschutz.edu



Emergency Management Campus Resources

Emergency Management Training & Events



CU Anschutz SAFE App



Emergency Response Guide



